

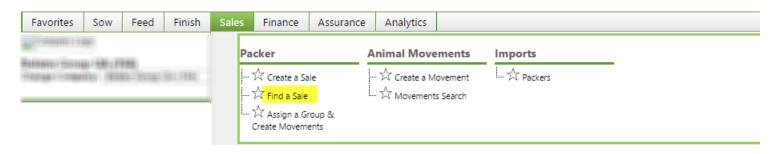
MetaFarms Support

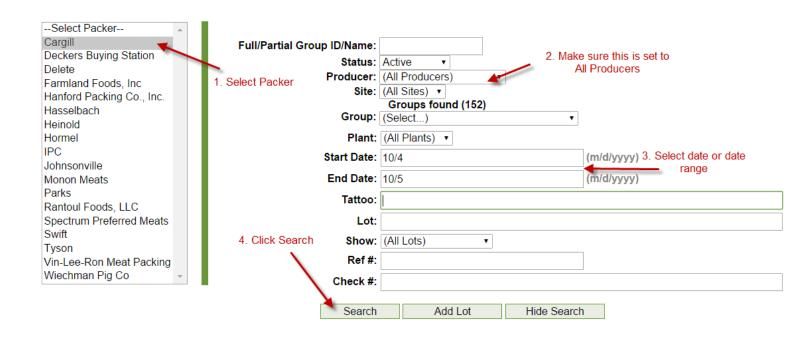
Phone 952.215.3233 • Fax 877.289.3860 • support@metafarms.com

Splitting a Load in Packer Sales

At times your packer may combine pigs from different groups into one lot. These are the instructions for splitting the load between the groups.

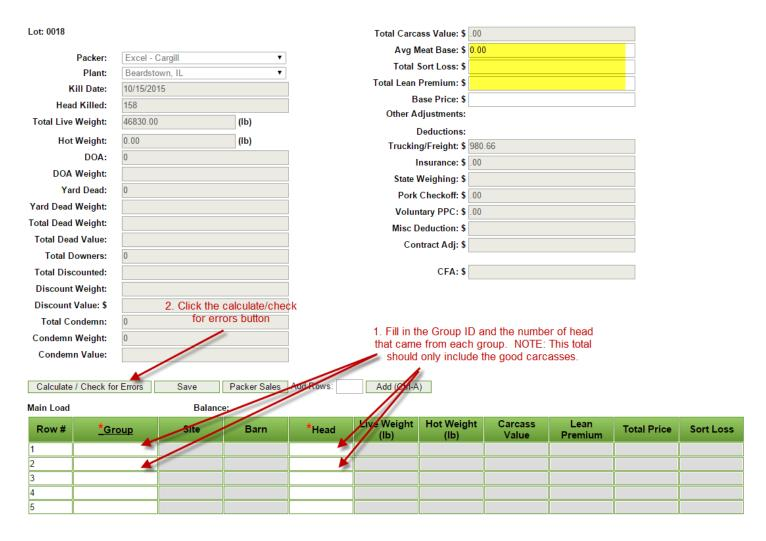
Note – splitting must be done BEFORE you apply a group. Once you apply the group, you will lose the ability to split the group. It will need to be deleted from Packer Sales and reimported.



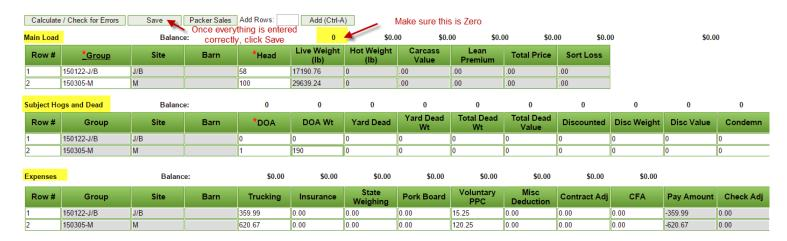


				Press the Split button on the lot you								
			Select				need to split					Select
Total Head	Movement ID	Show Movement	Data Complete	Reference	Group	Producer	Site	Detail	Shipment Type Code	Split	Reports	Delete
166		Movement		18441				Detail		Split	Reports	
165		Movement		18441				Detail		Split	Reports	
166		Movement		17522				Detail		Split	Reports	

1 | Page Updated: 12/31/2015



Weights, Dollars, Expenses, etc. will all calculate automatically. Make any edits to the Subject Hog and Expense grids below that you need to. Click Save. (Do not click Calculate/Check for Errors button again).



This will bring you back to the list of lots. You will notice your load is now split into two (or more) rows. The Data Complete box will now be checked. Click Save to bring up the Prepare Movements grid. Click Create All Movements.



Your loads are now successfully split between the groups.